

TMUP: Average-temperature transducer

How energy efficiency is improved

Accurate recording of temperature in pneumatic installations for optimal control of HVAC systems.

Areas of application

Measurement and/or control of average temperature value in air ducts in combination with pneumatic control equipment (Centair).

Features

- · Part of the Centair family of systems
- Capillary tube filled with expansion fluid (10 m long)
- Conversion of temperature into a standard 0.2 to 1.0 bar pneumatic signal
- Complies with directive 97/23/EC Art. 3.3 on pressure equipment

Technical description

- Supply pressure 1.3 bar ± 0.1
- Nozzle/ball system
- Linearity of output signal <2%

| Туре | Measuring rar | nge Capillary to m | ube Temp. range of sensor °C | Weight kg |
|--|-------------------------------|--|---|-------------------------------|
| TMUP 210 F001 TMUP 220 F001 | –2040 535 | 10 10 | –2570 –2570 | 0,36 0,36 |
| Supply pressure 1) via external restrict Output pressure | or ø0,2 mm | 1,3 ± 0,1 bar 0,21,0 bar | Influence of temp. at instrumer Permissible ambient temp. | 0,08 K/K 070 °C |
| Air capacity, air consi Linearity Time constant in air | umption 0,5 m/s 3,0 m/s | 33 l _n /h < 2% 1,0 min 0,5 min | Connection diagram Dimension drawing Fitting instructions | A02781 M297633 MV 23211 |



0303167 000* Five brackets for fitting the capillary tubing.

- *) Dimension drawing or wiring diagram are available under the same number
- In the RCP and RPP 20 controllers, the restrictors (ø0,2 mm) are fitted at inputs 3 and 4.
 See Section 60 on regulations concerning the quality of supply air, especially at low ambient temperatures.

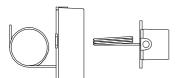
Operation

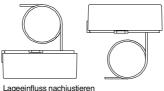
The expansion fluid in the capillary tube expands when exposed to heat and exerts a proportional pressure on the diaphragm box. This is converted by spring converter into a force acting on the force-comparison lever. The bleed-off nozzle-ball system converts this force into a pressure change. The output pressure increases as the temperature rises.

Engineering and fitting instructions

The positional effect can be negated by making the necessary adjustment of the screw in the centre of the diaphragm box. The tension of the spring converter should not be altered, since the measuring span is unaffected by either fitting or use.

Permissible fitting positions





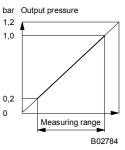
Lageeinfluss nachjustieren
Influence de la position de montage à ajuster
Re-adjust for positional influence
B02812

Technische Information

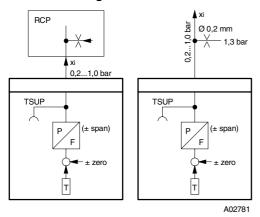
Technical manual: centair system 304991 003



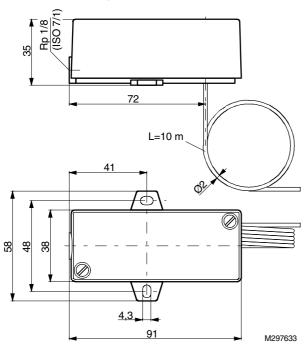




Connection diagram



Dimension drawing



Accessories

